"JUALITY FUMPS SINCE 1939"

Product information presented here reflects conditions at time of publication. Consult factory regarding discrepancies or inconsistencies.



MAIL TO: P.O. BOX 16347 • Louisville, KY 40256-0347 SHIP TO: 3649 Cane Run Road • Louisville, KY 40211-1961 (502) 778-2731 • 1 (800) 928-PUMP • FAX (502) 774-3624 SECTION: 2.60.040 FM0622 1104 Supersedes 0104

visit our web site: www.zoeller.com


DRAIN PUMP SERIES 104* - 105 - 110 - 115 - 120 - 131

Model 132* (Preassembled)

Removes water from areas where gravity flow is not available.

NO INLET FILTERS OR SCREENS TO CLEAN

Applications include, laundry tray pump, wet bar sink, lavatory, air conditioning condensate or dehumidifier water removal. It can also be used in conjunction with dishwashers and garbage disposal applications.



PUMP FEATURES

(Models 53-55-57-59-98)

- Passes laundry lint. •
- Automatic, float operated mechanical switch.
- 115 V/1 Ph., all Drain Pump Series.
- 9 ft. UL Listed 3-wire cord and plug. • (15 ft. cord std. on model 98)
- Stainless steel screws, guard, handle and switch arm.
- Passes ¹/₂" spherical solids.
- 1¹/₂" NPT discharge.
- 1550 RPM, 60 Hz. 1725 RPM on model 98.
- Non-clogging vortex impeller.
- Glass-filled polypropylene base with built in strainer on M53 and M55. Model 59, all bronze construction; model 57 & 98 all cast iron construction.
- Temperature rated 130°F.
- UL Listed Pump.

(Model 48)

- Passes laundry lint.
- 115 V/1 Ph., all Drain Pump Series.
- 9 ft. UL Listed 3-wire cord and plug.
- Stainless steel screws.
- Passes 3/8" spherical solids.
- 1¹/₂" NPT discharge.
- 3000 RPM.
- Non-clogging vortex impeller.
- Glass-filled polypropylene base with built-in strainer.
- Temperature rated 77°F.
- UL Listed Pump.

COMPARE THESE FEATURES

(Model 72)

- Passes laundry lint.
- 115 V/1 Ph., all Drain Pump Series.
- 9 ft. UL Listed 3-wire cord and plug.
- Stainless steel screws, switch arm and lower motor housing.
- Oil free.
- Passes 3/8" spherical solids.
- 1¹/₂" NPT discharge.
- 3400 RPM.
- Non-clogging vortex impeller.
- Temperature rated 110°F.
- cCSAus Certified Pump.

BASIN

- Polypropylene construction.
- Corrosion resistant.
- High capacity.
- Gasket sealed polypropylene lid.
- 2" NPT vent. •
- 1¹/₂" NPT discharge.
- 11/2" compression slip fit for top and side intake. NOTE: 132 comes preassembled for side inlet only.
- Threaded connections for easy installation.
- May be installed with internal trap for space savings.
- Gas tight cover.
- Temperature rated 130°F.
- Fits under most sinks.
- Basin Passes 10' Stack Test.* *Models 104 and 132 will not pass 10' Stack Test

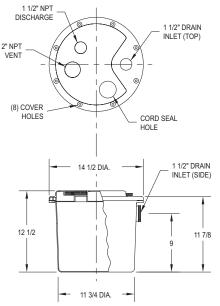
CHECK VALVE(excluding Model 104)

(30-0181)

- "Full Flow" design.
- $1\frac{1}{2}$ " or $1\frac{1}{4}$ " slip x slip union.
- PVC construction.

For additional specifications see FM0217.

NOTE: For additional inlet option or high head applications contact factory.

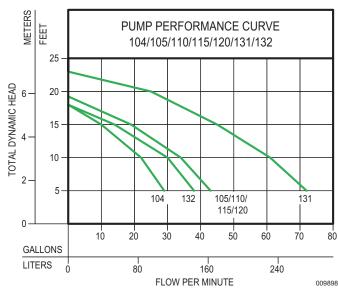


SK2012



EASY INSTALLATION - NO NEED TO DIG A SUMP.

WARNING TO REDUCE THE RISK OF ELECTRICAL SHOCK A PROPERLY GROUNDED RE-CEPTACLE OF GROUNDING TYPE SHALL BE INSTALLED AND PROTECTED BY A GROUND FAULT CIRCUIT INTERRUPTER (GFCI) IN ACCORDANCE WITH NATIONAL ELECTRICAL CODE AND LOCAL CODES. DO NOT REMOVE GROUND PIN FROM PLUG.



MO	MODELS		104		105/110 115/120		131		132	
Feet	Meters	Gal.	Liters	Gal.	Liters	Gal.	Liters	Gal.	Liters	
5	1.5	29	110	43	163	72	273	38	144	
10	3.0	22	83	34	129	61	231	30	114	
15	4.6	10	38	19	72	45	170	14	53	
20	6.1					25	95			
Shut-of	Shut-off Head:		18 ft. (5.5m)		19.25 ft. (5.9m)		23 ft. (7.0m)		18 ft. (5.5m)	

009898

DRAIN PUMP MODEL	REPLACEMENT PUMP PART NUMBER
104 105 110 115	007974 007917 007918 007919
120	007920
131	007921
132	72-0001

RESERVE POWERED DESIGN

For unusual conditions a reserve safety factor is engineered into the design of every Zoeller pump. © Copyright 2004 Zoeller Co. All rights reserved.